

IN PARTNERSHI






Contents

vveicome	4
Locations	7
Our courses	8
Student support	18
Blended learning	23
Fees and funding	24
How to apply	26

Scan here to view our digital prospectus:







Locations

London

Based in the vibrant West End, our London centre is at the heart [-\hat{\alpha\[]\al

The campus includes:

- PCs, printing services and a modern library
- Social and refreshment spaces
- Dedicated careers and employability areas
- Academic Community of Excellence (ACE) support area

Birmingham

The Birmingham centre is located minutes away from the refurbished New Street station. The campus [^!•¼•]æ&i[*•¼&]æ••![[{ •¼¸åc@¼ interactive learning facilities, as well as relaxed breakout areas, with easy access to the renowned Bullring.

The campus includes:

- Spacious classrooms with interactive learning facilities
- Extensive resources in a welcoming library
- Academic Community of Excellence (ACE)
- · Careers Team support
- U}E•āc^Á&æ~...Áæ}åÁ&æc^¦ā}*Á-æ&ājācā^•

Manchester

The campus includes:

- Spacious classrooms
- Q}c^!æ&cāç^Á|^æ!}ā}*Á~æ&ā|ācā^•
- U}襈c^Á•^|-Ë&æc^¦å}*Á-æ&á|àcà^•Áæ}åÁ
 }^æ!à^Á&æ-...•





Business Management Example modules

Foundation year

- Development for Success in Business (30 credits)
- U¦ā^}cæcā[}Á~[¦ÁÙ*&&^••Áā}ÁPā*@^¦ÁÒå*&æcā[}Á(30 credits)
- The Context of Business (30 credits)
- W•i} *Áæ}åÁTæ}æ*i} *ÁÖæcæÁæ}åÁQ}-[¦{æci[}Á(30 credits)

Year 1

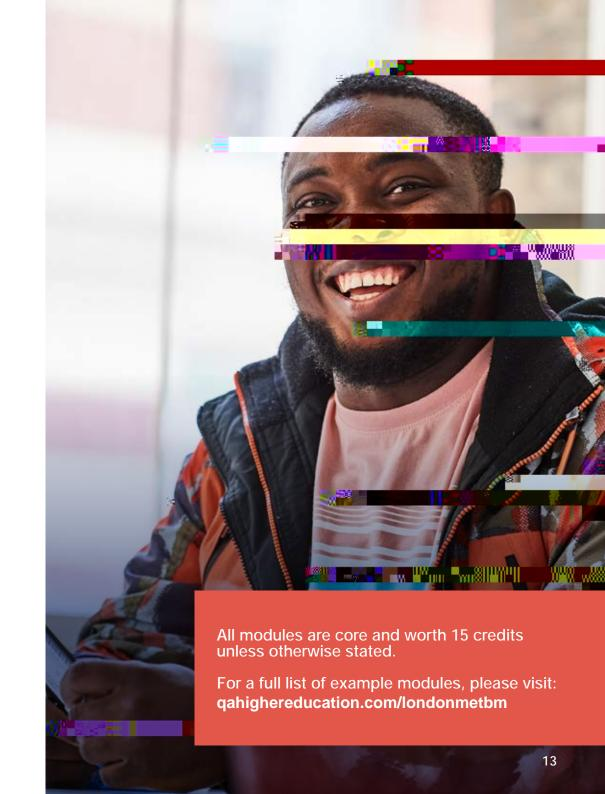
- Understanding and Managing Data
- Financial Accounting
- Tæ}æ*å}*ÁÚ^[]|^Áå}ÁU¦*æ}啿cå[}•
- Principles of Marketing
- Digital Business Management and Emerging Technologies
- · Understanding the Business and Economic Environment

Year 2

- Problem Solving: Methods and Analysis
- Leadership in Practice
- Q}c^\}æcā[}æcā[}æ|ÁÙ^||ā}*Áæ}åÁÞ^*[cāæcā[}
- U!*æ}啿cå[}ÁÖ^•å*}Áæ}åÁTæ}æ*^{^}c
- Creating a Winning Business
- The Practice of Consultancy

Year 3

- Dissertation (30 credits)
- Practising Business Strategy (with simulation)
- U¦*æ}ā•ā} *Áæ}åÁTæ}æ*ā} *ÁŒ&¦[••ÁÔˇ|cˇ¦^•
- Marketing Communications in Practice
- The Practice of Management



Health and Social Care

Health and Social Care BSc (Hons) (including foundation year)

About this course

This course is fully accredited by the Chartered Institute of Housing (CIH), so if you choose to specialise in housing you'll receive free student membership of the CIH.

What you'll study

Öæ&@Á^^ælÁ[-Ác@^Á&[~l•^Áåå^}ci,^•Á
a particular stage of student
development. Beginning in year one
æ•ÁV@^ÁQ}~~ålià}*ÁÙc~å^}ciÁc@^Á•^&[}åÅ
year casts students as Emerging
Practitioners before students become
Ò ^&ciç^ÁÕ!æå ˇæc^•Áà^Ác@^Á^}åÁ[-Ác@^Á
course.

Start thinking critically, explore introductory ideas around the themes of self and society amongst other modules to get you right on track for your further studies.

The activities you will take part in will teach you crucial values needed $c[\frac{1}{4}] \frac{1}{4} ^{-\frac{1}{4}} ^{-\frac{1}{4}}$ delivery, and will help you understand the importance of self-management.


Find out more:

qahighereducation.com/ hsclondonmet

	Health and Social Care BSc (Hons)	Health and Social Care BSc (Hons) (including foundation year)
Level	Undergraduate degree	
Duration	Three years	Four years
Location	London, Birmingham or Manchester	
Q}cæ\^•	November, April, August	
UK/Home Tuition fee	£9,250 (per annum)	
Mode of study	Full-time blended learning: daytime or evening and weekend	
Teaching hours	You will have lectures, workshops and tutorials totalling nine to 12 hours per week. You are also expected to complete independent study totalling 28 to 31 hours per week.	
Assessment methods	Coursework including essays, presentations and podcasts	
Entry !^~~å!^{^}c•	112 UCAS points: A minimum of grades BBC in three A levels (or from an ^`içæ ^}@\Š^ç^ ÅHÁ``æ a,&ææi[}ÊA such as BTEC National or Advanced Diploma)	32 UCAS points: At least one A Level (or -! [{ Å^~~ãçæ ^}\dŠ^ç^ ÁHÁ ~~æ ā,&ædi [}ÉÅ~~&@Áæ•ÁÓVÒÔÐ Subsidiary/National/BTEC Extended Diploma)
English language	ÕÔÙÒÀÒ}* i•@ÁŠæ}*`æ*^ÁæÁ*!æå^ÁÔĐIÁ[!Áæà[ç^ÁÇ[iÁ^``içæ ^}⑪ÉÁ Alternatively, applicants can sit the QA Higher Education English test.	

14 15

Foundation year • Critical Thinking









Blended learning

Learning in a blended way helps you to develop the digital skills needed for the digital workplace.

The world is fast becoming more digital-focused with hybrid working becoming a permanent feature for many businesses across the globe. We aim to ensure $c@ach[~ih \cdot c^a \land c^a$

How does blended learning work?

Blended learning combines live online learning with -æ&^Ēc[Ē-æ&^Å[]Ē&æ{]] •Ā•^•••\$[]•ĒÅV@å•Ź^¢åà means students can balance studying in and around other commitments whilst also building friendships and joining a community both live online and oncampus.

Blended timetables will typically follow one of the below:


Daytime students – you will have two days of tuition] ^ l Å ¸ ^ \ É Å ¸ ic@ kæ Å , ~ T T ^ online.

Evening and weekend students – you will have two evenings of live online study and one weekend day of face-to-face learning on-campus, or two evenings face-to-face on campus learning and one weekend day live online.

Find out more:

qahighereducation.com/blended-learning







How to apply

Non-standard entry

Applicants may be able to satisfy their & [` | • ^ Å | ^ ` å | ^ { ^ } c • Å à ^ Å • ` à • cic ` cia } * Å a combination of alternative

` æ | å , & æ cia [} • Å c [Å c @ ^ Å • æ { ^ Å • cæ } å æ | å Å æ • Å å ^ , } ^ å Å à ^ Å W ÔŒ Ù Å Æ [] | i & æ } c • Å are encouraged to provide all

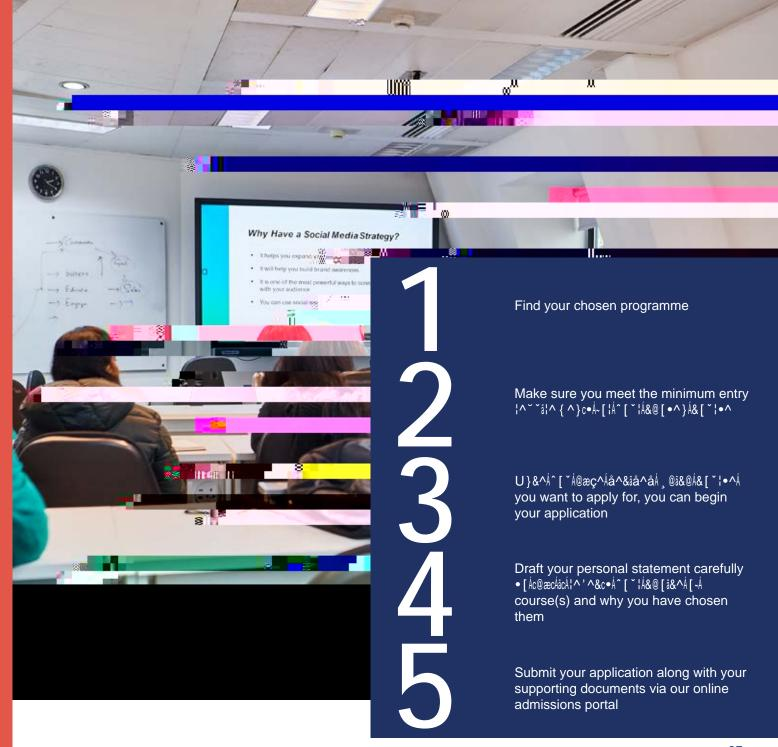
` æ | å , & æ cia [} • Å c @ æ chæ chæ & chw ÔŒ Ù Å cæ | å Å points in their application. These

` æ | å , & æ cia [} • Å { æ ^ Å à ^ Å & [} • å å ^ | ^ å Å c @ ^ Å W } å ç ^ | • å c Å e @ [` | å Å & [} å å cia [] æ | Å [^ | Å grades be narrowly missed.

What happens next?

The admissions team will consider your application and send you details of the outcome. Successful æ]]|i&æɑi[}•Ÿi||Å|^&^iç^Áæ}Å[^!Å to study along with details for registration and enrolment.

For more information visit: qahighereducation.com/londonmet



26



Contact us

qahighereducation.com/londonmet

Tel: (+44) 020 3925 1206

London 10 Rosebery Avenue, London, EC1R 4TF Birmingham Louisa Ryland House, 44 Newhall St, Birmingham, B3 3PL Manchester Saint James Buildings, ÎFĒJÍÁU¢-[¦åÁÙc¦^^œÁ Manchester, M1 6FQProspectus